

# **LIGHTSOFT**





**IP65** 

**IK07** 

Indirect light-emitting bollard range with integrated solar panels. Smooth and sharp devised bollard family with digital controller and integrated battery enabling both mains and solar power supply.







### **Luminaire Structure**

- Die-cast aluminium housing
- Extruded aluminium column
- Pre-treated before powder coating ensuring high corrosion resistance
- Stainless steel fasteners in grade 304 with zinc flake coating (ZFC)
- Durable silicone rubber gasket
- High-efficiency optical reflector or PMMA lens
- Clear UV-stabilised polycarbonate diffuser
- Anodised, high-purity aluminium reflector
- Integral control gear
- Solar panel mono-crystalline silicon high-efficiency 4x10W
- Lithium Iron Phosphate (LiFePO4) battery 16.5Ah 12 VDC
- Solar charger controller system 12V 10A

- Luminaires operation time depends on the weather conditions
- Full automatic electronic protection function against short circuit, overcurrent, overload, overvoltage and high temperature
- Standard: Off-grid, 100% solar, not connected to the utility grid. Utility grid connection is available upon request
- Without any sun (Autonomy), the battery would last for a maximum 5 days
- Motion sensor integrated
- Different dimming options are available
- STD: 2 Step dimming with motion sensor override (3 hours: 60% without movement, 100% for 1 minute when the motion sensor activated. After 3 hours: 30% without movement, 60% for 1 minute when the motion sensor activated)

- ND: Dusk to Dawn, CT: Custom examples are 5 Step dimming, Custom hours, Custom dimming levels (Step length and minimum dim level is 10%)
- Maximum 35.5 hours of operation time (2 Step dimming with motion sensor override)
- Remote solar charge controller can be ordered as an accessory
- Autonomy and Operation time calculations are done with the following information: Peak Sun-Hour (PSH) is 3 hours. Hours of operation are 12 hours per day. Detection of movement is 5 times per hour.
- Autonomy and Operation time calculations are only indicative and will depend on several variable factors. Please contact the factory to determine the specific calculations for your project.

#### **Feature**







### Light symbol










### Product colour








05 - Matt Silver

06 - Bronze (RAL

## Special finishes upon request



We reserve the right to make technical and design changes

https://www.ligman.com/lightsoft-solar-integrated-bollards-light



# **LIGHTSOFT**

## **Technical information**

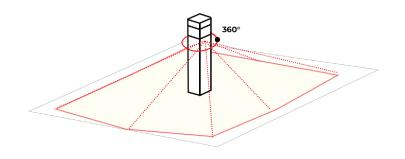
	Model number	Light source	Power	Lumen	Optic	CCT / CRI	Dimming type	Weight
186x186 mm - 1000 mm - 10.5 hours of operation time (2 Step dimming with motion sensor override) - 5 days of autonomy								
LIGHTSOFT 20	LH-10823	18 LED	6 W	528 lm	T2 [136°x22°], T3 [140°x44°], T4 [148°x78°], VW [120°], W [108°]	3000K CRI80, 4000K CRI80	Solar Custom, Dusk to Dawn, 2 Step dimming with motion sensor override	19 kg
186x186 mm - 1000 mm - 17.5 hours of operation time (2 Step dimming with motion sensor override) - 5 days of autonomy								
LIGHTSOFT 20	LH-10822	18 LED	4 W	352 lm	T2 [136°x22°], T3 [140°x44°], T4 [148°x78°], VW [120°], W [108°]	3000K CRI80, 4000K CRI80	Solar Custom, Dusk to Dawn, 2 Step dimming with motion sensor override	19 kg
186x186 mm - 1000 mm - 35.5 hours of operation time (2 Step dimming with motion sensor override) - 5.5 days of autonomy								
LIGHTSOFT 20	LH-10821	18 LED	2 W	176 lm	T2 [136°x22°], T3 [140°x44°], T4 [148°x78°], VW [120°], W [108°]	3000K CRI80, 4000K CRI80	Solar Custom, Dusk to Dawn, 2 Step dimming with motion sensor override	19 kg

## **Accessories**

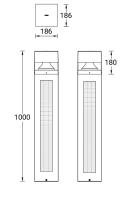




Adjustable sensor (10 - 150 seconds) 360° sensitivity Sensor detection area: 7 - 10 m



#### LIGHTSOFT 20





THAILAND



# **LIGHTSOFT**






### LIGHTSOFT

#### Surface facade luminaires

Surface wall-mounted wall decorative family. Hidden-source, perfectly glare free contemporary ambient lighting fixtures.

https://www.ligman.com/lightsoft-surface-faca de-luminaires-lig-su3/



LIGHTSOFT **Bollards** 

Indirect light-emitting bollard range. Smooth and sharp devised bollard family with wonderful soft controlled lighting options.

https://www.ligman.com/lightsoft-bollards-ligh-bo2/