LuxEOS 9 Inground vivid colour & Tunable white

LED INGROUND FLOOD FOR ARCHITECTURAL LIGHTING





A high performance internally mixed 4 colour LED Inground using Red, Green, Blue, (Amber or White) (CRI90+) LEDs.

KEY FEATURES

































LIGHT QUALITY BEST IN CLASS

Calling upon our 45+ years of lighting expertise, our custom light engines deliver vibrant, internally mixed colour, smooth dimming and exceptional light output.

HIGH PERFORMANCE

Flicker Free

70,000 hours L70 at 50°C

Single bin selected LED's for colour consistency.

TRUE THERMAL DESIGN

Convection cooled for completely silent operation. Intelligent thermal management. Precision engineered housing.

LED COLOUR OPTIONS









BEZEL FINISH





DURABLE AND RELIABLE

Factory sealed & waterproof to IP67.

Stainless Steel 316 Front Bezel with LM6 aluminium main housing. Corrosion resistant as standard with marine grade fasteners. Toughened glass with an IK10 rating.

CUSTOMISE TO YOUR SPECIFICATION

Comprehensive range of beam angles are available.

Single colour options.

Optional, high friction glass.

UK DESIGN & MANUFACTURE

The LuxEOS range of products are all designed and manufactured by Pulsar in Cambridge, UK.



LuxEOS 9 Inground vivid colour & Tunable white led inground flood for architectural lighting

	Light Engine	LED Type	Quad VC RGBW 5700K	Quad VC RGBW 2700K	Quad VC RGBA 1700K	TW A 1700K W 2700K C 5700K	C C C Custor					
		No. of LED's	36	36	36	36						
		CRI	90+ (white)	90+ (white)	-	90+ (CW)	On enquiry					
Options		Wavelength CCT (Colour Temp K)	R 624 - 634nm G 525 - 530nm B 445 - 450nm Cool W - 5700K	R 624 - 634nm G 525 - 530nm B 445 - 450nm Warm W - 2700K	R 624 - 634nm G 525 - 530nm B 445 - 450nm Amber - 1700K	Amber - 1700K Warm - 2700K Cool - 5700K	Custom single and multiple population					
		Lumen output (All)	1998 lm	1723 lm	1620 lm	3155 lm	On enquir					
		Lumen maintenance	70,000 hours L70 at 50° C (Projected lifetime based on extrapolated LM-80 data)									
	Optics	Circular	10°	20°	40°	80°	Custom					
		Elliptical	10° x 60°	60° x 10°			On enquiry					
		Tilt	8° (20° x 40°)	20°								
	Electrical	Power input	120 - 277 V AC @ 50,									
		Wattage 50W.										
		Connections	Remote driver input - Combined Power and DMX cable (0.3m) with line mount QuickLINK+ connector Remote driver output- 0.3m cable with X-Lok connector Luminaire input - Chassis mount X-Lok connector									
Specifications		Control	DMX 512 - 4 channels (VC) 3 channels (TW) Resolution - 8 bit (with intelligent smoothing) RDM - Remote Device Management for easy setup Thermal - Automatic Thermal Management built in.									
<u> </u>	Luminaire	Weight & Dimensions	3.9 kgs (8.6lbs), Bezel dia - 295mm, depth - 77mm (excluding connector).									
ב ע		Material and finish	Stainless Steel 316 Front bezel, LM6 anodised aluminium body.									
0		Mount options	Bezel fixing or option	onal ground mount.								
		Lens and front glass	Acrylic lenses and toughened front glass, (optional high friction glass available).									
		Static load value	Tested up to 3000kgs static loading									
		IK rating	IK10.									
		IP rating	IP67 - Damp or wet interior and exterior environments.									
		Temperature range	-20 to +50°C Ambient.									
	Driver	Weight & Dimensions	1.1 kgs (2.42lbs) with cables 160mm (H) x 140mm (W) x 80mm (D) excluding cables									
		Enclosure	Polypropylene sealed enclosure									
		IP rating	IP67 - Damp or wet interior and exterior environments.									
		Temperature range	-20 to +50°C Ambient.									
	Ground	Weight & Dimensions	4.5 kgs (9.92lbs) 267	'mm (H) x 267mm (W) x 400mm (D) (see di	rawings for details)						
<u>û</u>	Mount	Material & finish	finish Stainless Steel 316.									
IOSSI IOSSI	Connection Cable	1m QuickLINK+ cable	1 metre long QuickLINK+ cable, one end is bare to enable the connection to existing wiring. * Not supplied - Please Specify the required connection cable for each luminaire.									
Accessories			Replacement HBS (Holographic Beam Shaper) to change the beam angle of the luminaire.									



LuxEOS 9 Inground vivid colour & Tunable white led inground flood for architectural lighting

LuxEOS 9 INGROUND - PART NUMBERS

PART NUMBER STRUCTURE

OPTIONS	DESCRIPTION	LIG1	XXX.	XXXX.	XX.	XXXX.	XXX.	XX.	XX
LIG1	LuxEOS Inground 9	LIG1							
A09	Luminaire size - LuxEOS 9 IG		XXX.						
RDM2	Control - DMX + RDM			XXXX.					
VC / A3 / A1 /TW	LED Type (VC=RGB57K, A3=RGB27K, A1=RGB17K, TW =Tunable White) XX.								
SSXX	Finish - SSXX (Stainless Steel)					XXXX.			
010 / 020 / 040 / 080 / H02 / V02	Beam angle - 10° / 20° / 40° / 80° / H02 (10x60°) / V02 (60x10°)						XXX.		
not applicable								XX.	
B1 / B2	B1 - Bevelled Bezel, B2 - Bevelled Bezel & Friction Glass								XX

Example: LuxEOS 9 Inground, RDM, VC 5700K, Stainless Bezel, 40° = LIG1A09.RDM2.VC.SSXX.040.XX.B1

LuxEOS 9 INGROUND ACCESSORIES - PART NUMBERS

PART NUMBER STRUCTURE

OPTIONS	DESCRIPTION	LUXI	XXX.	XXXX.	XX.	XXXX.	XXX.	XX.	XX
LUXI	LUXI accessory	LUXI							
LIG	LuxEOS Inground		XXX.						
GM09	LuxEOS 9 Inground - Ground Mou	nt Kit		XXXX.					
not applicable					XX.				
SSXX	Finish - SSXX (Stainless Steel)					XXXX.			
not applicable							XXX.		
not applicable								XX.	
not applicable									XX

Example: LuxEOS 9 Inground Ground Mount Kit = LUXILIG.GM09.XX.SSXX.XXX.XX

INSTALLATION ACCESSORIES

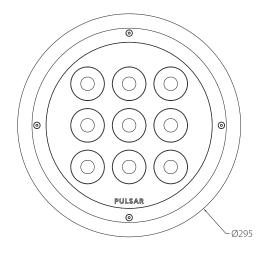
Description **Part Number** LUXIHWX.XL01.XX.NONE.XXX.XX QuickLINK+ cable 1m - bare ends

LuxEOS 9 Inground vivid colour & tunable white led inground flood for architectural lighting

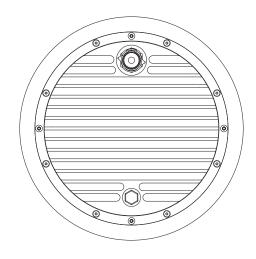
PRODUCT DRAWINGS - LUMINAIRE

(All dimensions in mm)

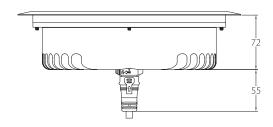
Top view



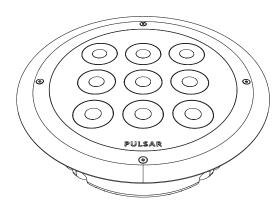
Rear View



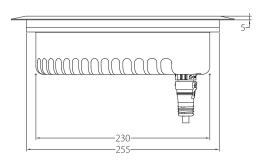
Front view



Perspective view



Side view



Weight LuxEOS 9 Inground - 3.9 kgs Dimensions (with connector) 295mm (Dia) x 132mm (D)

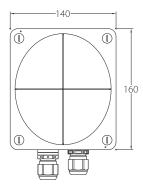
LuxEOS 9 Inground vivid colour & tunable white led inground flood for architectural lighting

PRODUCT DRAWINGS - LUMINAIRE DRIVER

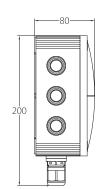
(All dimensions in mm)

Enclosure

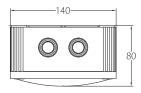
Front view



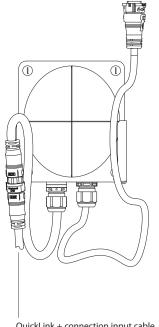
Side view



Top view

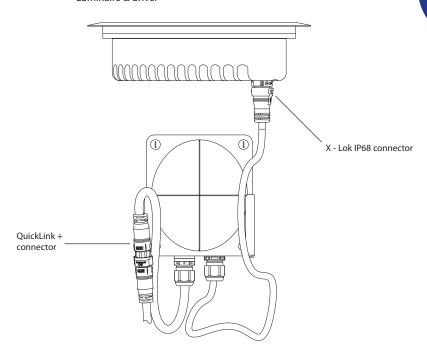


Driver enclosure with cables



QuickLink + connection input cable Mains / DMX input & through connections

Luminaire & driver



Weight

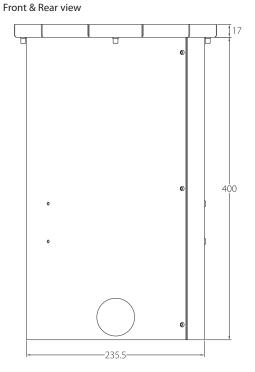
Driver with cables - 1.1 kgs Dimensions (enclosure)

140mm (W) x 160mm (H) x 80mm (D)

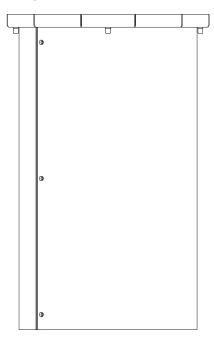
LuxEOS 9 Inground vivid colour & Tunable white led inground flood for architectural lighting

PRODUCT DRAWINGS - GROUND MOUNT KIT

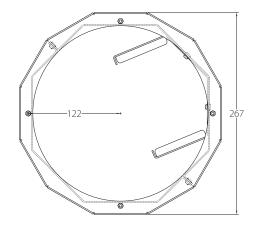
Ground Mount

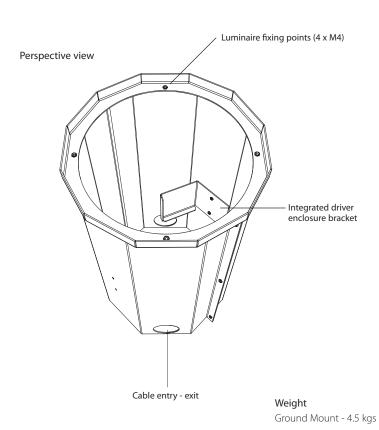


Left & Right view



Top view

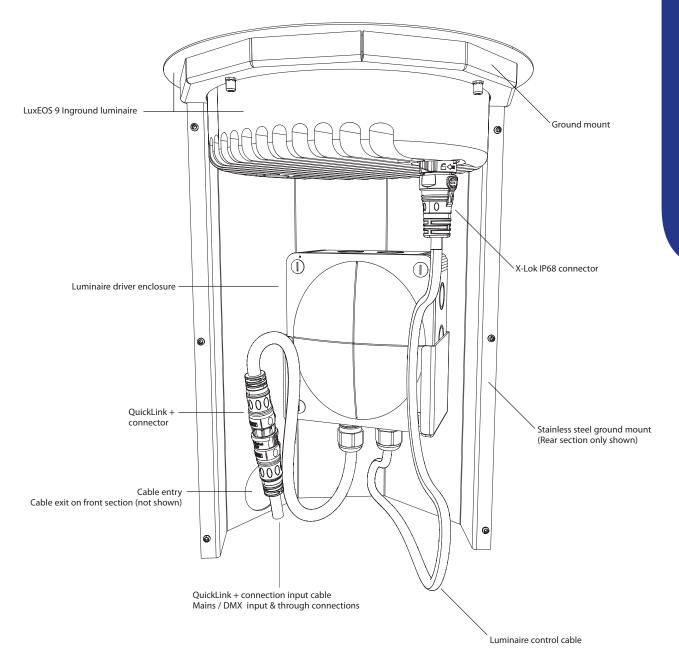




LuxEOS 9 Inground vivid colour & tunable white led inground flood for architectural lighting

LUXEOS 9 INGROUND - LUMINAIRE - DRIVER - GROUND MOUNT

Perspective view Front inground panel omitted for clarity





LuxEOS 9 Inground vivid colour & tunable white

LED INGROUND FLOOD FOR ARCHITECTURAL LIGHTING

ADDITIONAL INFORMATION

Key Feature Icons



Protection Value

Warranty

Period



120 - 277 **V AC**

Mechanical Impact Protection IK Value



Operating Temperature Range

Smooth

Dimming

DMX 512

Control



Corrosion Resistant



FLICKER Flicker Free Output



Compliant



OuickLin

QuickLink + Connections



CRI 90+

Colour Rendering

Index Value

LuxRamp

Output

For Maximum



ingle Bin LED Selection

Operating

Voltage Range



Homogeneous Colour Mixing



DMX

Friction Glass

Cabling

RAME

Mains Supply Cable Colours (Harmonised) DMX Cable Colours (Pulsar) Green/Yellow Earth - Ground White DMX + Brown Live Phase Blue DMX -Shield Blue Neutral Screen

QuickLINK+ Cable Colours (Power) QuickLINK+ Cable Colours (Data through) OuickLINK+ Cable Colours (Data in)

Green	Earth - Ground	White	DMX +	Red	DMX+
Black	Live Phase	Green	DMX -	Blue	DMX -
White	Neutral	Shield	Screen	Shield	Screen

Portable Appliance Testing

LuxEOS luminaires may be safely earth bond and insulation tested (500V).

Maintenance

LuxEOS luminaires should be regularly tested and inspected, and as part of this checked for the build up of external moss and debris which can reduce the light output. If cleaning is required, then a mild water based detergent should be used, care should be taken to avoid the use of harsh solvent based cleaning materials as this could result in damage to the luminaire. Under no circumstances should pressure washers be used for cleaning.

The light source contained in this luminaire shall only be replaced by Pulsar or an authorised service agent or a similar qualified person.

LuxEOS luminaires conform to the following standards and certification.









LIKCA

ROHS

European CE

Warranty

Five years from the date of original purchase.

The warranty covers defects in manufacturing workmanship and materials. It is limited to parts and labour.

The warranty becomes void if the product is :-

- A Misused.
- B Not used in accordance with the instructions.
- C The cable connections are not made according to our instructions if the unit is used in damp or wet environments.
- D Repairs are made by unauthorised persons.
- E The serial number label has been removed or defaced.

Pulsar's maximum liability shall not exceed the price paid for the product.

In the unlikely event of a fault occurring, do not use without repair, return the product, with a description of the fault, to your supplier or direct to Pulsar for immediate attention. Full warranty details are available on request or from our website at www.pulsarlight.com.

As part of our commitment to continuous improvement PULSAR may change the specifications of its products without prior notification or public announcement. All descriptions, illustrations, drawings and specifications in this publication present only general particulars and shall not form part of any contract. Please visit our website for the most up to date information.

PULSAR