

Installation Instructions











IP66 **IK09**

230VAC 50Hz





IMPORTANT

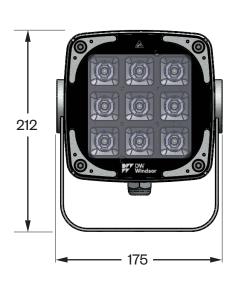
- Disconnect electrical supply before installation or servicing.
- This product must be earthed.
- This product is designed to operate outdoors.
- Do not stare at operating light source.
- Personnel to wear protective safety glass compliant with EN166 1F/EN169-5 when commissioning or maintaining this luminaire.
- LEDs contained within this luminaire shall only be replaced by the manufacturer, their service agent or similar qualified person.

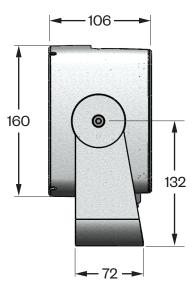


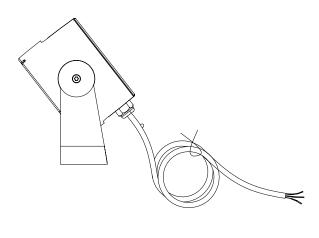
PRODUCT DETAILS

	FIRA
Dimensions (mm)	212 (H) x 175 (W) x 106 (D)
Weight (kg)	4.5

UNIT: mm







1.5mm² 3-core cable (on/off version) 1.5mm² 5-core cable (DALI version) All supplied pre-cabled

TOOLS REQUIRED







DOWNLOAD THE APP

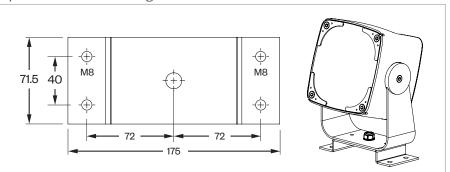
For direct wireless control on Bluetooth-enabled versions of Fira

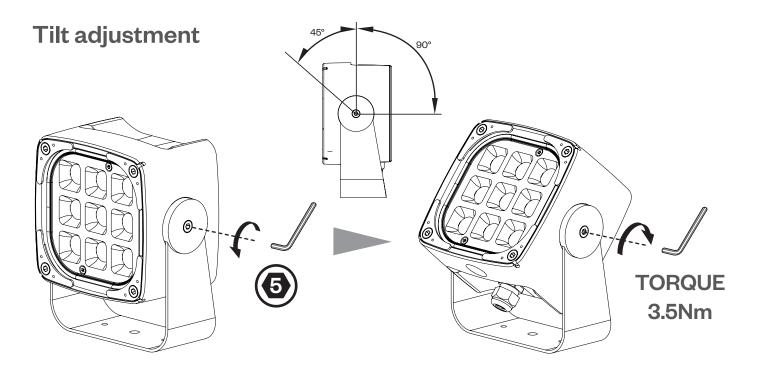


Stirrup mounting

M6 M10 M6 72 + 42.5 + 42.5 + 85

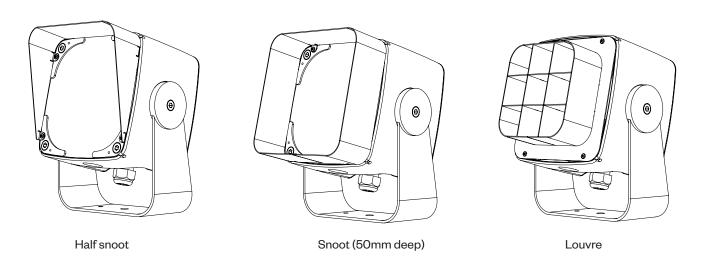
Optional surface mounting bracket





Accessories

All attachments are fixed using $4\,x\,M3$ Torx taptite screws



DW Windsor

Pindar Road, Hoddesdon, Hertfordshire, EN11 ODX T: +44 (0) 1992 474600 | E: info@dwwindsor.com

Due to continuous product development the details within this document are subject to change at any time, please contact us for the most up-to-date information or visit: www.dwwindsor.com